## XYL'EM: DESIGN AND PERFORMANCE OF A NEW APPARATUS FOR MEASURING XYLEM CONDUCTANCE AND EMBOLISM.

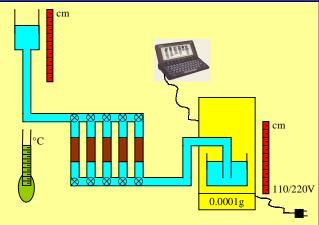
Hervé Cochard\*, Christian Bodet, Boris Adam, Thierry Améglio

UMR PIAF (INRA/UBP), site INRA de Crouelle, 63039 Clermont-Ferrand Cedex 2 France

**Introduction:** Studies involving measurements of xylem embolism are becoming more and more frequent. There is currently no apparatus commercially available devoted to embolism analysis. Following Sperry et al (1988), people had to construct their own systems and develop their own software. This poster presents the prototype of a new apparatus, and compares its performances against the previous system.



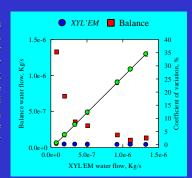
Classical method: The amount of xylem embolism is best detected by its impact on the loss of hydraulic conductance (Sperry et al 1988, PCE 11:35-40). Conductances are computed as water flows per hydrostatic pressure gradient. Calibrated pipettes or analytical balances have so far been used to measure water flows. Pressure heads and temperature are entered manually.



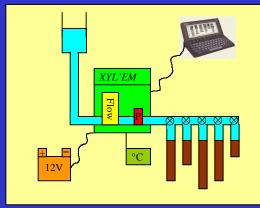
Performances of the XYL'EM method: We have compared the performances of a XYL'EM prototype using a 5g/h range flowmeter with the classical method based on a 0.1 mg analytical balance (Mettler AT400). Capillary

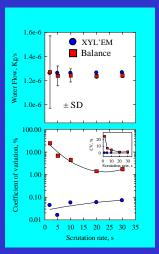
tubes instead of plant segments were used during these tests. Water flows readings were similar with both technique (Figure 1), but the XYL'EM was much more precise whatever the flow rate and the scrutation rate (Figure 2). Conductances were independent of the water pressure head (Figure 3), highlighting the accuracy of the pressure transducer.

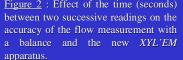
Figure 1: Water flow through a capillary tube measured with an 0.1mg balance and the new XYL'EM apparatus. The flow rate was changed by changing the water pressure head. The coefficient of variation around the mean was much lower with classical method and nearly independent of the water flow.



XYL'EM method: Embolism is also estimated by changes in xvlem conductances with the XYL'EM (xvlem embolism meter) method, but water flows are measured by a high precision liquid flowmeter and pressure gradients are assessed by an electronic pressure transducer. This system overcomes some of the disadvantages of the classical method: practicability (samples are fitted into tubing at one end only), portability (12V operated), ruggedness (water proof), integrated software (DOS or Windows).







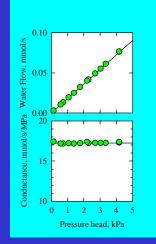


Figure 2: Effect of the time (seconds) Figure 3: Effect of the water pressure conductance of a capillary tube as measured with the new XYL'EM apparatus.

**Conclusions**: The performances of the *XYL'EM* apparatus exceed those of the classical method on many aspects. The XYL'EM prototype will be commercialized if there is enough demand for it.

